



CAT IV

300 V



HEAVY





Recording and diagnostics in all conditions

onel®

Features

- 4 current inputs, physical measurement of current in the neutral conductor.
- Registration of up to 1100 parameters, including average, maximum, minimum and instantaneous values.
- **Built-in heater**, stable operation at low temperatures down to -20°C.
- **Internal rechargeable battery**, autonomy of the meter (min. 6 hours).
- IP65 ingress protection, possibility of work in rain, snow and high humidity.

Measured parameters

- Voltages L1, L2, L3, N (four measurement inputs) average, minimum, maximum and instant values within the range up to 760 V, interoperability with voltage transducers.
- Currents L1, L2, L3, N (four measurement inputs) average, minimum, maximum and instant values, current measurement within the range up to 6 kA (depending on applied current clamp), interoperability with current transducers.
- Crest factors for current (CFI) and voltage (CFU).
- Frequency within the range of 40 Hz 70 Hz.
- Active power (P), reactive power (Q), distortion power (D), apparent power (S) with identification of the nature of reactive power (capacitive, inductive).
- Calculation of reactive power using the Budeanu method and IEEE 1459 method.
- Active energy (E_p) , reactive energy (E_0) , apparent energy (E_s) .
- Power factor (PF), cosφ, tanφ.
- Harmonics up to the 40th in voltage and current.
- Total harmonic distortion THD for current and voltage.
- Short-term (P_{ST}) and long-term (P_{LT}) light flicker index. Unbalance of voltages (in compliance with IEC 61000-4-30 class S) and currents.
- Event logging for current and voltage along with oscillograms and half-period RMS charts.
- All parameters are registered in compliance with class S according to standard EN 61000-4-30.

page 1 / 9 sonel.com



Wide range of mains to analyze

- With rated frequency 50/60 Hz
- With rated voltages: 64/110 V;110/190 V; 115/200 V; 120/208 V 127/220 V; 133/230 V; 220/380 V; 230/400 V; 240/415 V; 254/440 V; 265/460 V; 277/480 V, 290/500 V, 400/690 V
- Direct current
- Systems:
 - » single-phase
 - » split-phase with common N
 - » three-phase WYE with and without N conductor
 - » three-phase Delta
 - » three-phase 2-element WYE without N conductor (Aron/Blondel)
 - » three-phase 2-element Delta (Aron/Blondel)
 - » with current and voltage transducers



Capabilities

The analyzer provides comprehensive measurements of power quality parameters in **class S**, in accordance with IEC 61000-4-30, which guarantees high accuracy of results. Even when the temperature reaches -20°C, the measurements are reliable and the device operation is stable - all thanks to the built-in heater


Thanks to the internal battery, the analyzer does not turn off after a power failure, but maintains recording - **up to 6 hours**. Data is recorded on a removable 2 GB memory card. Logs can be downloaded using a USB connection or using an external reader. Then they can be analyzed in free Sonel Analysis software.



Displaying data

All recorded parameters - including indicated events - can be easily read using the dedicated **Sonel Analysis** software. The advanced features of the application allow you to view the collected results and save them on your computer's hard drive - in the form of raw data or reports.

Sonel Analysis is constantly updated and developed. This means that the user will keep up with the latest requirements of norms and standards.



Application

PQM-700 fulfills its role in industry - in hands of electricians, maintenance services etc. - as a cheap, multi-functional load parameter recorder. It is also used by consumers and producers of renewable energy (wind farms, solar farms), where a 4-quadrant power analysis is required.

page 2 / 9 sonel.com

Parameters

Parameter	Measuring range	Max. resolution	Accuracy	
Alternating voltage (TRMS)	0.0760.0 V	4 significant digits ±0.5% U _{nom}		
Crest Factor				
Voltage	1.0010.00 (≤1.65 for 690 V voltage)	0.01	±5%	
Current	1.0010.00 (≤3.6 for I _{nom})	0.01	±5%	
Alternating current (TRMS)	depending on clamp*	4 significant digits $\frac{\pm 0.2\%}{(error\ does\ not\ account\ for\ clamp\ e}$		
Frequency	40.0070.00 Hz	0.01 Hz	±0.05 Hz	
Active, reactive, apparent and distortion power	depending on configuration (transducers, clamps)	4 significant digits	depending on configuration (transducers, clamps)	
Active, reactive and apparent energy	depending on configuration (transducers, clamps)	4 significant digits	as power error	
cosφ and power factor (PF)	0.001.00	0.01	±0.03	
tanφ	0.0010.00	0.01	depends on error of active and reactive power	
Harmonics				
Voltage	DC, 140	as for alternating voltage True RMS	$\pm 0.15\%$ U _{nom} for m.v. < 3% U _{nom} $\pm 5\%$ m.v. for m.v. ≥ 3% U _{nom}	
Current	DC, 140	as for alternating current True RMS	$\pm 0.5\%$ I _{nom} for m.v. < 10% I _{nom} $\pm 5\%$ m.v. for m.v. ≥ 10% I _{nom}	
THD				
Voltage	0.0100.0%	0.1%	±5%	
Current	(relative to RMS value)	U.1%	±5%	
Flicker index	0.4010.00	0.01 ±10%		
Unbalance factor				
Voltage and current	0.010.,0%	0.1%	±0.3% (absolute error)	

m.v. - measured value

^{*} F-1A1, F-2A1, F-3A1 clamp: 0...1500 A AC (5000 A_{p.p}) • F-1A, F-2A, F-3A clamp: 0...3000 A AC (10 000 A_{p.p}) • F-1A6, F-2A6, F-3A6 clamp: 0...6000 A AC (20 000 A_{p.p}) • F-2AHD, F-3AHD clamp: 0...3000 A AC (10 000 A_{p.p}) • C-5A (US) clamp: 0...1000 A AC (3600 A_{p.p}) • C-5A (US) clamp: 0...1000 A AC (360 A_{p.p}) • C-5A (US) clamp: 0...10



page 3 / 9 sonel.com









	C-4A	C-5A	C-6A	C-7A
	WACEGC4AOKR	WACEGC5AOKR	WACEGC6AOKR	WACEGC7AOKR
Rated current	1000 A AC	1000 A AC 1400 A DC	10 A AC	100 A AC
Frequency	30 Hz10 kHz	DC5 kHz	40 Hz10 kHz	40 Hz1 kHz
Max. diameter of	52 mm	39 mm	20 mm	24 mm
measured conductor	32 111111	39 111111	20 111111	24 111111
Minimum accuracy	≤0.5%	≤1.5%	≤1%	0.5%
Battery power	-	√	-	_
Lead length	2.2 m	2.2 m	2.2 m	3 m
Measurement category	IV 300 V	IV 300 V	IV 300 V	III 300 V
Ingress protection		IP.	40	















F-1A1 / F-1A / F-1A6
WACEGF1A10KR
WACEGF1AOKR
THE OFFICE A COLUD

F-2A1 / F-2A / F-2A6

WACEGF2A10KR
WACEGF2A6KR
WACEGF2A60KR

F-3A1 / F-3A / F-3A6

WACEGF3A10KR
WACEGF3A6KR
WACEGF3A6KR

F-2AHD

F-3AHD

	WACEGF1A10KR WACEGF1A0KR WACEGF1A60KR	WACEGF2A10KR WACEGF2A0KR WACEGF2A60KR	WACEGF3A10KR WACEGF3A0KR WACEGF3A60KR	WACEGF2AHDOKR	WACEGF3AHDOKR	
Rated current	1500 / 3000 / 6000 A AC	1500 / 3000 / 6000 A AC	1500 / 3000 / 6000 A AC	3000 A AC		
Frequency	40 Hz10 kHz			10 Hz20 kHz		
Max. diameter of	380 mm	250 mm	140 mm	290 mm	145 mm	
measured conductor	300 111111	230 111111	140 11111	290 111111	145111111	
Minimum accuracy	1%			0,5%		
Battery power	-			-		
Lead length	2.5 m			2.5 m		
Measurement category	IV 600 V			IV 600 V		
Ingress protection	IP67			IP65		





page 4 / 9 sonel.com

SONEL ANALYSIS

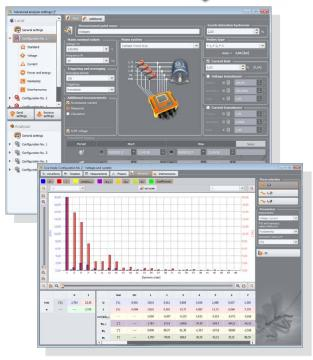
Sonel Analysis software – application delivered as standard accessory, indispensable for working with PQM-series analyzers. Depending on the mating instrument used, the software enables:

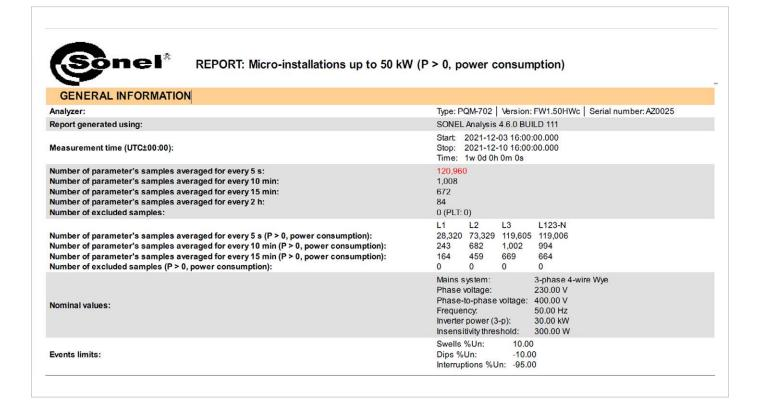
- · analyzer configuration,
- · data reading from logger,
- preview of network parameters in real time (with capability of reading via GSM modem),
- deletion of data in the analyzer,
- data presentation in tables,
- · data presentation in charts,
- data analysis and generating reports in compliance with standard EN 50160 (reports) and other user defined reference conditions also for PV micro-installations up to 50 kW, a breakdown for active power states P>0, P<0 and P=0 and taking into account the graphs Q₁=f(U₁/U₂) and cosφ=f(P/P₂),
- · independent support of multiple analyzers,
- · analyzer firmware updates.

The software enables readout of selected parameters and their visualization in real time. These parameters are measured independently from the registration saved on the memory card. The user can view:

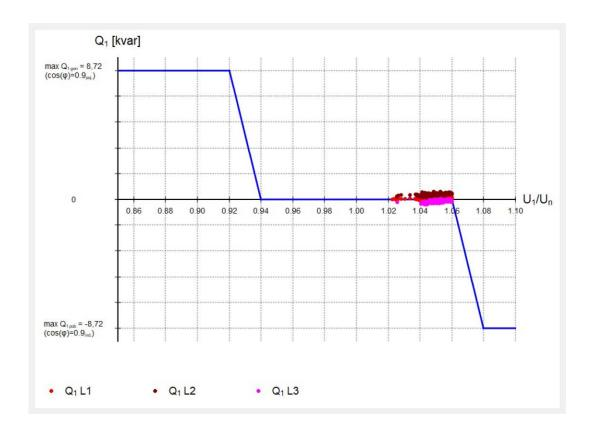
- charts of voltage and current progression (oscilloscope),
- · charts of voltage and current over time,
- · phasor diagram,
- · measurements of multiple parameters,
- harmonics and harmonic powers (estimating the direction of harmonics).
- · interharmonics.

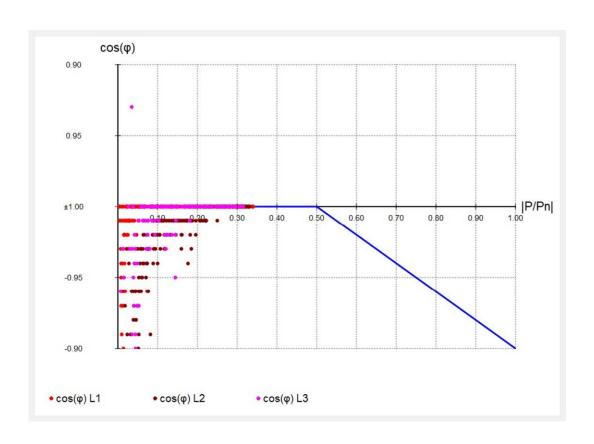






page 5 / 9 sonel.com





page 6 / 9 sonel.com

Standard accessories



3 x crocodile clip, black, 1 kV, 20 A WAKROBL20K01

2 x crocodile clip, red, 1 kV, 20 A WAKRORE20K02



Crocodile clip, blue 1 kV 20 A

WAKROBU20K02



4 x magnetic voltage adapter - set

WAADAUMAGKPL



Straps for mounting on a pole - set - 1.2 m

WAPOZOPAKPL



DIN rail mounting bracket with positioning catches WAPOZUCH3

2 x fasteners and bands for mounting the analyzer WAPOZUCH4



AUS-1A power supply adapter (mains plug/banana inputs)

WAADAAUS1A



L-5 carrying case
WAFUTL5



Data transfer and analysis

USB cable WAPRZUSB

Sonel Analysis software WAPROANALIZA4



Factory calibration certificate



page 7 / 9 sonel.com

Optional accessories



F-1A flexible clamp (Φ=360 mm)

1.5 kA: WACEGF1A10KR 3 kA: WACEGF1A0KR 6 kA: WACEGF1A60KR



F-2A flexible clamp (Φ=235 mm)

1.5 kA: WACEGF2A10KR 3 kA: WACEGF2A0KR 6 kA: WACEGF2A60KR



F-3A flexible clamp (Φ=120 mm)

1.5 kA: WACEGF3A10KR 3 kA: WACEGF3A0KR 6 kA: WACEGF3A60KR



C-4A (US)probe (Ø 52 mm) 1000 A AC

WACEGC4AOKRUSA



C-5A(US) probe (Ø 39 mm) 1000 A AC/DC

WACEGC5AOKRUSA



C-6A(US) probe (Ø 20 mm) 10 A AC

WACEGC6AOKRUSA



C-7A(US) probe (Ø 24 mm) 100 A AC

WACEGC7AOKRUSA



L2 carrying case for clamps

WAWALL2



AC-16 line splitter

WAADAAC16US



Flat test clip (grip - banana socket) (5 pcs)

WASONCGB1KPL



Test clips with steel jaws (5 pcs)

WASONKGB1KPL



Adapter for control terminals (5 pcs)

WAADAPRZKPL1



Voltage adapter with M4/M6 thread (4 pcs)

WAADAM4M64



Magnetic voltage adapter

black WAADAUMAGKBL blue WAADAUMAGKBU



ASX-1 piercing adapter (4 pcs)

WAADAPRZASX1KPL





AGT-16T industrial socket adapter 16 A / 32 A

WAADAAGT16T WAADAAGT32T





AGT-16C threephase socket adapter 16 A / 32 A (PEN)

WAADAAGT16C WAADAAGT32C



Voltage probe for internal hex screws M6 with banana socket (5 pcs)

WASONVG6GBKPL



AGT-16P threephase socket adapter 16 A / 32 A

WAADAAGT16P WAADAAGT32P



AGT-63P threephase socket adapter 63 A

WAADAAGT63P



XL2 carrying case

WAWALXL2

PQM magnetic strap (2 pcs)

WAPOZUCH5



Calibration certificate with accreditation

page 8 / 9 sonel.com





PQM-710



PQM-707



PQM-700



Portable Class S analyzer for basic and long term analysis

Stand alone Class S mains network analyzer for fast diagnosis

Class A high accuracy mains network analyzer

Top class of mains network analyzers with transients capture



Get to know the instrument before buying



www.sonel.com



Expand your capabilities with additional accessories

page 9 / 9 sonel.com