

# Direct Mount Temperature Gage with Adjustable Limit Switch

SDB Series (For Gas Compressor Cylinder Discharge Temperatures)

The SDB Series are direct-mounting temperature devices. They provide an accurate direct-reading gage with an adjustable limit switch to activate alarms and/or shutdown. A knob on front of the instrument allows you to adjust the limit switch trip point. Pointer movement is actuated by a bi-metallic sensing element.

Models SDB500, SDB501 and SDB500EX have a temperature range of 100° to 500° F (40° to 260° C). SDB500EX enclosure is explosion-proof and CSA listed for Class I, Group C and D hazardous locations.

The SDB1000 has a temperature range of 200 $^{\circ}$  to 1000 $^{\circ}$  F (100 $^{\circ}$  to 500 $^{\circ}$  C).

The most common use of the SDB Series is to monitor gas compressor temperatures. Engine exhaust temperature can also be monitored to indicate overloading or lean fuel mixtures, or use the SDB to help coordinate loads on twin-engine installations.



\* Products covered by this bulletin comply with EMC Council directive 89/336/EEC regarding electromagnetic compatibility except as noted.

# **Specifications**

#### **Temperature Ranges:**

SDB500, SDB500EX and SDB501: 100° to 500° F (40° to 260° C) SDB1000: 200° to 1000° F (100° to 500° C)

**Sensing Bulb Material and Size:** 304 stainless steel; 1/2 in. dia. x 4 in. insertion depth (13 x 102 mm)

**Maximum Bulb Pressure:** 285 psi (1.97 MPa) [19.7 bar] at 625° F (329° C) **NOTE:** Use of a thermowell is recommended.

Process Connection: 1/2 NPTF; 3/4 NPT adapter available Sensing Element: High torque bi-metal element in heliarc

welded stainless steel bulb

**Contact Rating:** SDB500, SDB501, SDB1000: 2 A @ 30 VAC SDB500EX: 2 A @ 120 VAC

Limit Contact Adjustment: By knob through full range

**Maximum Unit Temperature:** 

SDB500, SDB500EX, SDB501: 625° F (329° C)

SDB1000: 1250° F (677° C)

Case Material: SDB501: Die-cast aluminum; SDB500, SDB1000, SDB500EX: Sand-cast aluminum

Accuracy: ± 3% of full scale;

**NOTE:** All models are calibrated for use with a thermowell. Specify when a thermowell is NOT to be used when ordering.

Wire: 18 AWG (1.0 mm²). See Dimensions for lengths.

Dial: Black print on stainless steel.

Dials are scaled in degrees Fahrenheit and Celsius.

#### **Approximate Shipping Weight:**

SDB501: 1 lb. 4 oz. (0.57 kg) SDB500 and SDB1000: 2 lb. (1.0 kg) SDB500EX: 2 lb. 5 oz. (1.05 kg)

#### **Approximate Shipping Dimensions:**

SDB501: 8-1/4 x 4-1/4 x 4-1/2 in. (210 x 108 x 114 mm) SDB500 and SDB1000: 8-1/4 x 4-1/4 x 4-1/2 in.

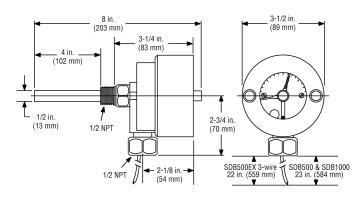
(010 v100 v114 / mann)

(210 x108 x114 mm)

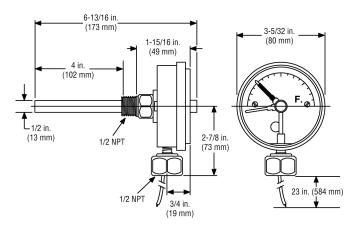
SDB500EX: 9 x 5-1/2 x 6 in. (229 x 140 x 152 mm)

## **Dimensions**

### SDB500, SDB500EX and SDB1000



#### **SDB501**



## **Basic Operation**

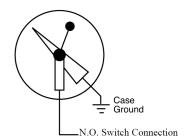
**SDB500, SDB501 and SDB1000:** When the indicating pointer on the SDB touches the adjustable switch contact, a one-wire-to-ground circuit is completed to shut down the equipment and/or actuate audible or visual alarms. Proper relays or annunciators (with magnetic switches) must be incorporated into the system.

**SDB500EX:** When the temperature rises to the preset trip point, the pointer engages an internal SPDT snapswitch to close/open circuits.

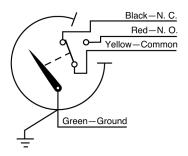
## Optional Thermowells

Thermowells (separable sockets) are available to facilitate maintenance of a temperature instrument and to protect the temperature sensing bulb from extreme amounts of system pressure. For system pressures exceeding 285 psi (1.97 MPa) [19.7 bar] at 625°F (329°C) an optional thermowell is recommended for use with the SDB series. The thermowell protects the SDB bulb from system pressures up to 3000 psi (20.68 MPa) [206.8 bar] at 300° F (149° C).

## Wiring Diagrams



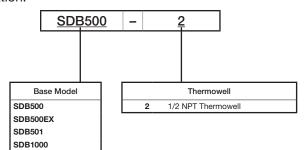
Contact Rating: 2 A @ 30 VAC



Contact Rating: 2 A @ 120 VAC

# How to Order

Options listed below. All configurations may not be available. Call your sales representative or FW Murphy for more information.



Approximate Shipping Weight and Dimensions			
Model	Weight	Dimension	
SDB500	1 lb. 4 oz. (0.57 kg)	8-1/4 x 4-1/4 x 4-1/2 in. (210 x 108 x 114 mm)	
SDB500EX	2 lb. 5 oz. (1.05 kg)	9 x 5-1/2 x 6 in. (229 x 140 x 152 mm)	
SDB501	2 lb. (1.0 kg)	8-1/4 x 4-1/4 x 4-1/2 in. (210 x 108 x 114 mm)	
SDB1000	2 lb. (1.0 kg)	8-1/4 x 4-1/4 x 4-1/2 in. (210 x108 x114 mm)	

Part Number	Model and Description	Notes
10000245	Lens, Assembly SDB500EX	Gage Part
10050025	Thermowell used with SDB Rated 3000 psi @ 300° F (20.7 MPa @ 149° C) Material is 304 Stainless Steel  A. 4.800 in. (122 mm) E. 0.660 in. (17 mm) B. 4.490 in. (114 mm) F. 1/2-14 NPT C. 3.300 in. (84 mm) G. 1.125 Hex D. 0.510 in. (13 mm) H. 1/2-14 NPT	H G F
10050311	Thermowell used with SDB Rated 3000 psi @ 300° F (20.7 MPa @ 149° C) Material is 304 Stainless Steel  A. 4.800 in. (122 mm) E. 0.810 in. (21 mm) B. 4.490 in. (114 mm) F. 3/4-14 NPT C. 3.300 in. (84 mm) G. 1.125 Hex D. 0.510 in. (13 mm) H. 1/2-14 NPT	H G F